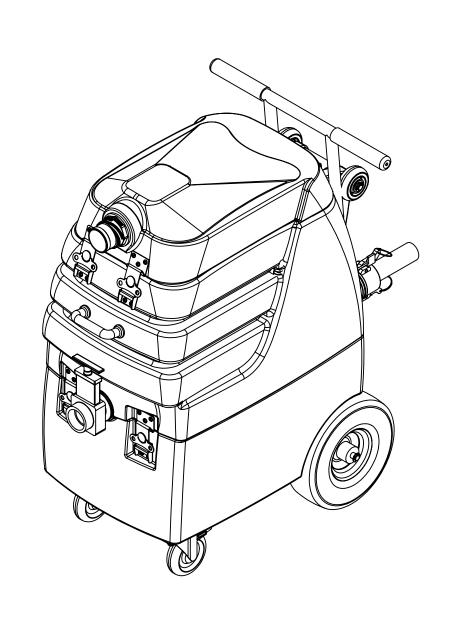
ITEM NO.	PART NO.	DESCRIPTION	QTY	
1	H135	Cuff-Lynx, 2" m cuff x 2" mpt		
2	H230	screw, 10-32 x 1/2" phil pan head, s/s	5	
3	H486	latch, front, set, large		
4	P746	lid, 7000SX		
5	G092	gasket, lid, 7000SX		
6	H253	plate, dual manifold, 9" x 13"		
7	H202	bolt, 1/4-20 x 3/4" hex head, s/s		
8	G059	exhaust boot, plastisol		
9	H501	vac support, 3 stage, 4-1/16"		
10	H300	cuff, hose, 1-1/2 x 1-1/2, wire		
11	PH627-15	vac hose, 1-1/2", black, wire reinforced		
12	H217	clamp, hose, 2-1/4 dia		
13	H770	bolt, 1/4-20 x 1/2" serrated hex flange, zinc		
14	PH628-10	vac hose, 2", black, wire reinforced		
15	C348	vac motor, lx, hybrid, w/inlet tube, 173 cfm, 120v		
		<u> </u>		
16	H225	valve, drain, 1-1/2"		
17	H485	handle, aluminum grip, black		
18	G052	washer, buna 1-1/8" od x 3/16" id		
19	H211	washer, 1/4"id x 1"od, flat, s/s		
20	H768	bolt, 1/4-20 x 3/4" serrated hex flange, zinc		
21	P745	vac tank, 7000SX		
22	H023	filter basket, flood hog		
23	E400	switch, mechanical float, for pumpout		
24	C388	pump out, 66 gpm, stainless, 115v		
25	H256	screw, 10-32 x 3/4" phil pan head, zinc		
26	H059	bracket, ETM, pump-out		
27	H273	nut, kep, #10-32 zinc	+ 1	
28	H216	nut, lock, 1/4-20, nylon insert, s/s	1	
29	H342	bolt, 1/4-20 x 1" hex head, s/s	'	
30	P686			
		swing check valve, pump out		
31	PH627-15	vac hose, 1-1/2", black, wire reinforced		
32	H396	barb, 1-1/2" x 1-1/2" fpt, pump out	-	
33	H207	cam & grovve fitting 1-1/2", male		
34	H205	cam & groove fitting 1-1/2", female		
35	AH121	hose, layflat, 50', pump-out		
36	PH633-1	pipe, pvc, 1-1/2"		
37	G003	filter, foam, 2", vac stack, 1/2"		
38	G097	filter, screen mesh, 1.90" dia		
39	P502	adapter, 1.5" pvc, fslip x fslip		
40	PH633-11	pipe, pvc, 1-1/2"		
41	H244	adapter, pvc, 1-1/2" fms x fmpt		
42	H229	inlet, pvc, 1-1/2", gray	+	
43	P609	handle, 7000SX	-	
43	H089	axle, 9.63" x .50" dia	+	
45	H358B	wheel, 3"		
46	H042	c-clip, 12mm, external		
47	E373	level switch, vacuum shut-off, rear threads		
48	B103	elbow, 90 deg street, 1/4"mpt x 1/4" fpt		
49	B113	tee, 1/4" fpt x 1/4" fpt x 1/4" fpt	1	
50	B303	nipple, 3" long x 1/4" npt x 1/4" npt		
51	B142A	coupling, brass, 1/4" fpt x 1/4" fpt		
52	B106	nipple, brass, 1/4" x close		
53	B105	bushing, brass, 3/8"mpt x 1/4"		
54	H212	flat washer, 9/16"ID x 1 1/16"OD, AN960-C916		
55	B156	nut, 1/4" npt		
56	H210	washer, 1/4" flat, s/s		
57	H169	bolt, 1/4-20 x 2", hex head		
58	G040	grip, handle, vinyl		
59 59		handle, 1" bar, s/s	+	
	H548			
60	H641	plate, switch, RL1200, 7000DX	1	
61	E512B	light, indicator, blue		
62	P967A	plug, switch	j.	

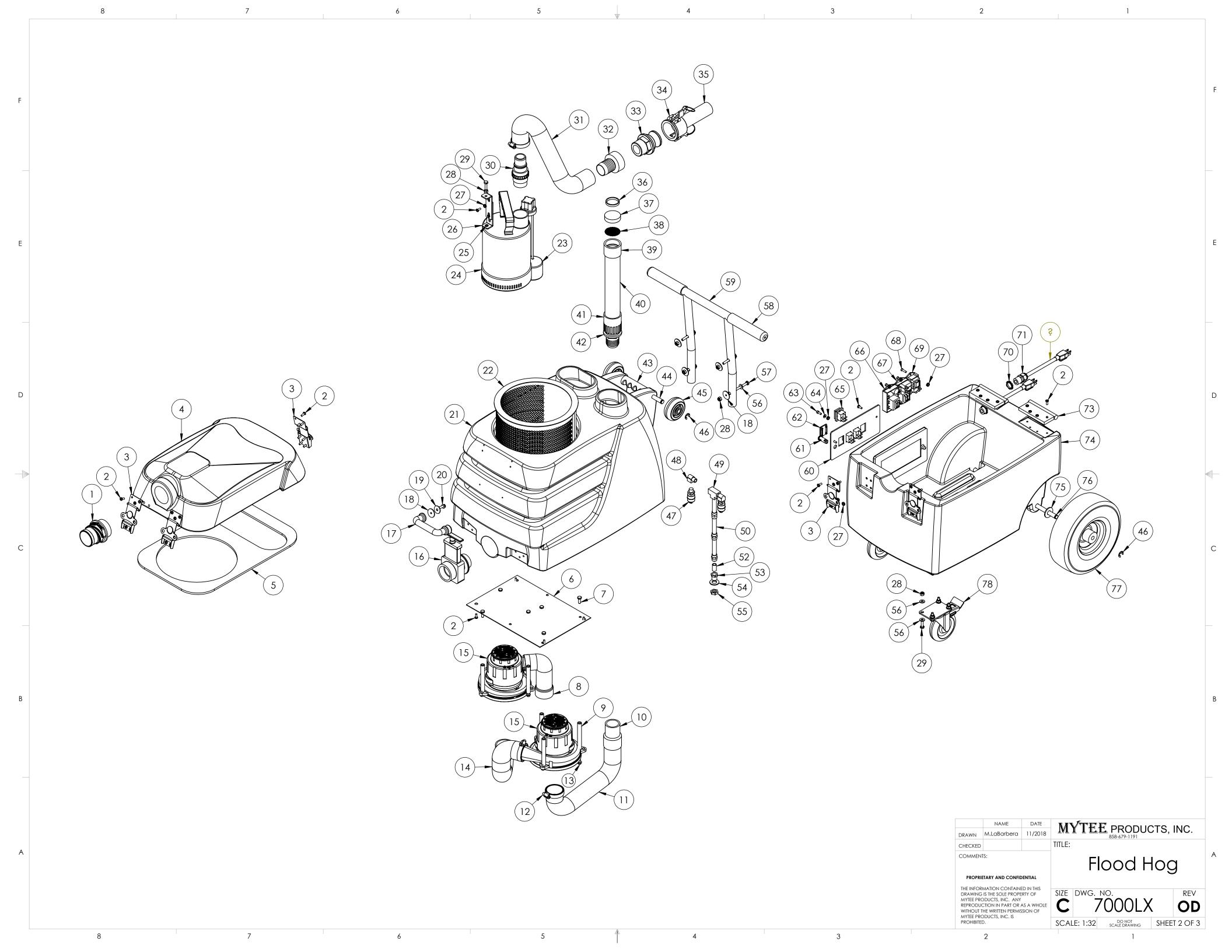
		V .	
ITEM NO.	PART NO.	DESCRIPTION	QTY.
63	H389	screw, 10-32 x 1/2" SHCS, alloy	1
64	H612	washer, 8 flat, black ox	1
65	E515	switch, rocker, 2 position	3
66	E564	controller, circuit light, audible	1
67	E370	controller, water level, dual pump or vac	1
68	H186	screw, 10-32 x 3/4, phil, flat, countersunk, s/s, black	6
69	E628	Level Switch Control	1
70	H221	nut, lock, 1/2" steel, electrical	2
71	H220	fitting, strain relief, cord	2
72	E550	power cord, male end, blue lit, 25", 12/3, sjtw solid jacket	2
73	H487	bracket, hinge	2
74	P696	base, 7000SX	1
75	H254	washer, axle, cut 1/2" id	2
76	H371	axle, 18.03" x .50" dia	1
77	H109	wheel, 10", foam filled	2
78	H668	caster, 4", black hub & gray tread	2

ITEMS NOT SHOWN

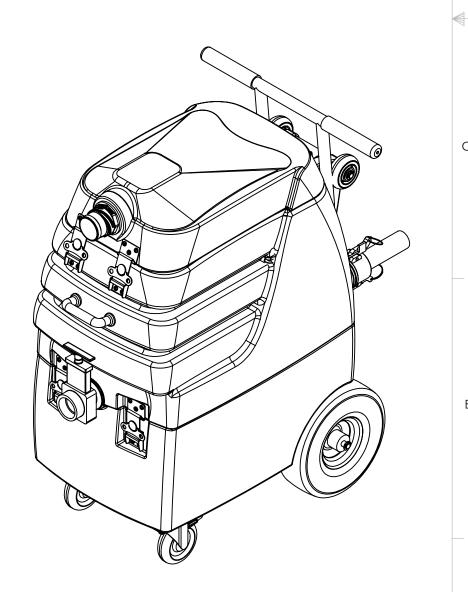
PART NO.	DESCRIPTION	QTY.
H141	Cuff-Lynx, 2" x 1.5" reducer	1
G109	gasket, strip, vac lid, 7000S	1
E530	power cord, ext 50', 12/3	2
P568A	cord lock, s-type	2
H226	spout, drain, 45 degree	1
H294	hose, vac 1-1/2" x 25' sw cuff	1



	NAME	DATE	MVTE	$oldsymbol{\mathbb{E}}$ PRODUC)TO	INIC
DRAWN	M.LaBarbera	11/2018		E PRODUC 858-679-1191	رد ار. ارد	INC.
CHECKED			TITLE:			
COMMENTS: PROPRIETARY AND CONFIDENTIAL			Flood Hog			
THE INFORMATION CONTAINED IN THIS DRAWING IS THE SOLE PROPERTY OF MYTEE PRODUCTS, INC. ANY REPRODUCTION IN PART OR AS A WHOLE WITHOUT THE WRITTEN PERMISSION OF MYTEE PRODUCTS, INC. IS			SIZE DWG.	NO. 7000LX	,	REV OD
PROHIBITED.		SCALE: 1:32	DO NOT SCALE DRAWING	SHEE	T 1 OF 3	



REVISIONS REV. DESCRIPTION DATE **APPROVED** OD ORIGINAL DRAFT 6/12/2015 JFL



MYTEE PRODUCTS, INC. DRAWN M.LaBarbera 11/2018 TITLE: CHECKED Flood Hog COMMENTS: PROPRIETARY AND CONFIDENTIAL THE INFORMATION CONTAINED IN THIS DRAWING IS THE SOLE PROPERTY OF MYTEE PRODUCTS, INC. ANY REPRODUCTION IN PART OR AS A WHOLE WITHOUT THE WRITTEN PERMISSION OF MYTEE PRODUCTS, INC. IS PROHIBITED. SIZE DWG. NO. 7000LX REV OD SCALE: 1:32 DO NOT SCALE DRAWING SHEET 3 OF 3

7

6

5

4

3

3

2

2